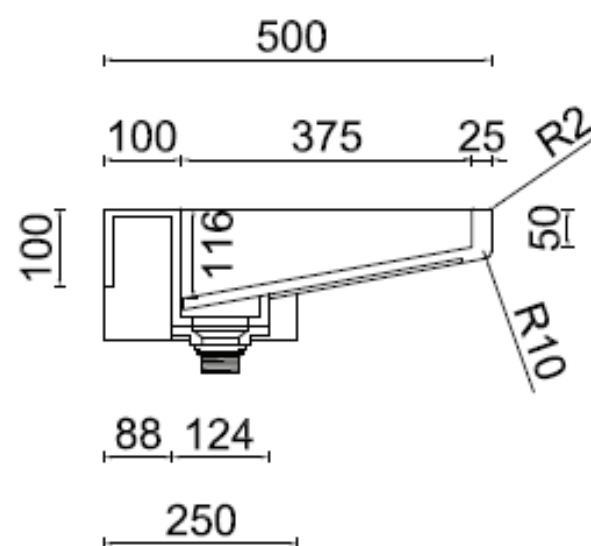
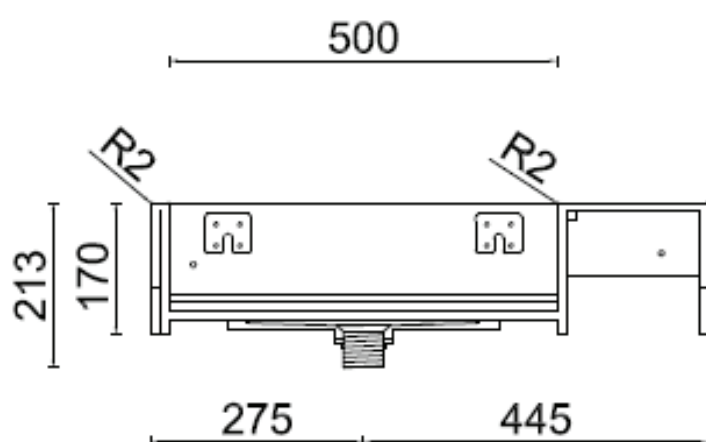
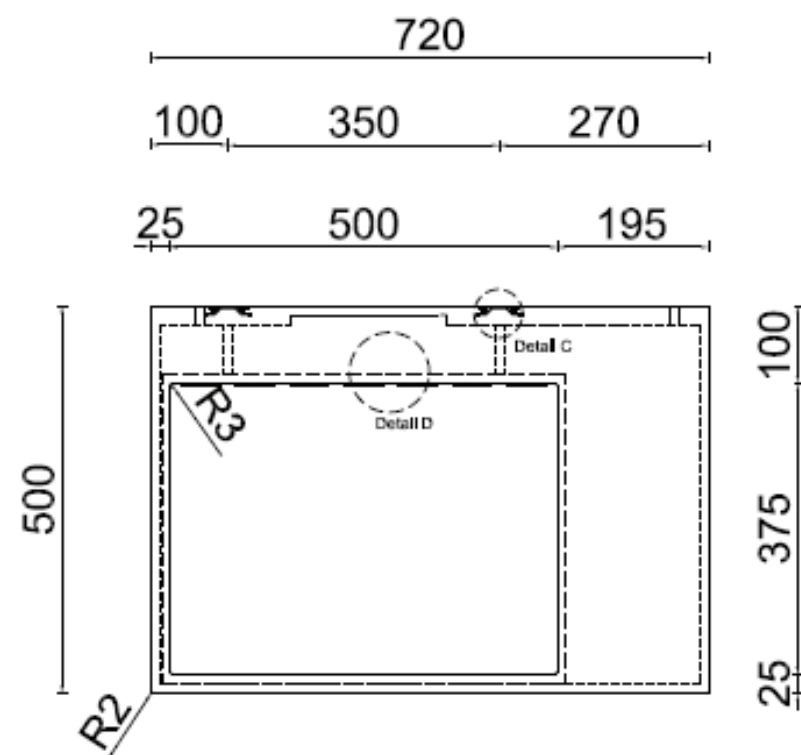


Corian® Specification Sheet : 5211L 720 Washplane

[Revised November 2019]

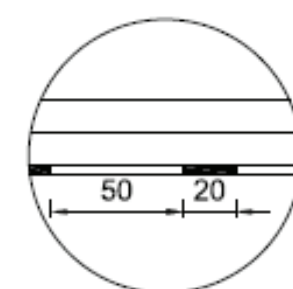


Notes:

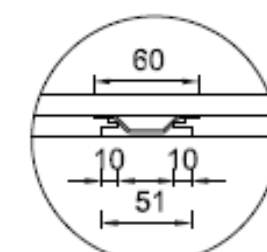
Tap hole cutouts not included, drawing for location reference only.

All external edges sanded to 2mm radius

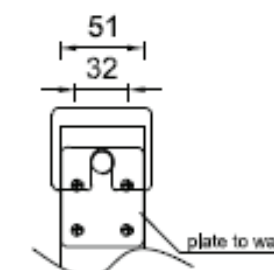
Top surface sanded to semi-gloss finish



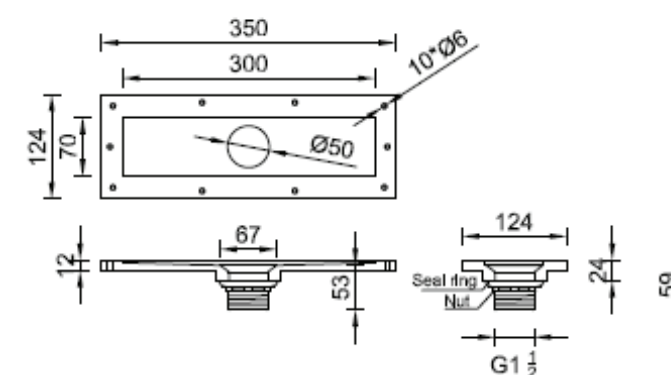
Detail D
Drainage Line



Detail C
Built in wall bracket plate



Wall hang illustration



Waste Kit

6	1 plywood wall bracket template
5	2 wall bracket fixing plates & screws
4	2 M8x80 expansion bolt
3	1 waste fitting, pre-assembled to #2
2	1 Corian waste kit, pre-assembled to #1
1	1 Corian Washplane PWD 5211L 720
#	Packing List

CASF Australia
Unit 3, 208 Walters Road, Arndell Park NSW 2148
Phone: 1300 795 044
Email: projects@casf.com.au

casf
your space your way

CORIAN®
SOLID SURFACE